



# ANNUAL GENERAL MEETING 31 MARCH 2022



Live more, Bank less

## PIYUSH GUPTA CHIEF EXECUTIVE OFFICER



#### 1. 2021: An Outstanding Year

#### 2. 2022 Outlook

#### **3.** Positioning ourselves for the future



### Strong business momentum and performance in 2021

- Total Income of \$14.3bn with record fee income and trading income, offset by lower net interest margin and lower gains on investment securities from high year-ago base
- Record net profit of \$6.8bn and second highest<sup>1</sup> ROE of 12.5%

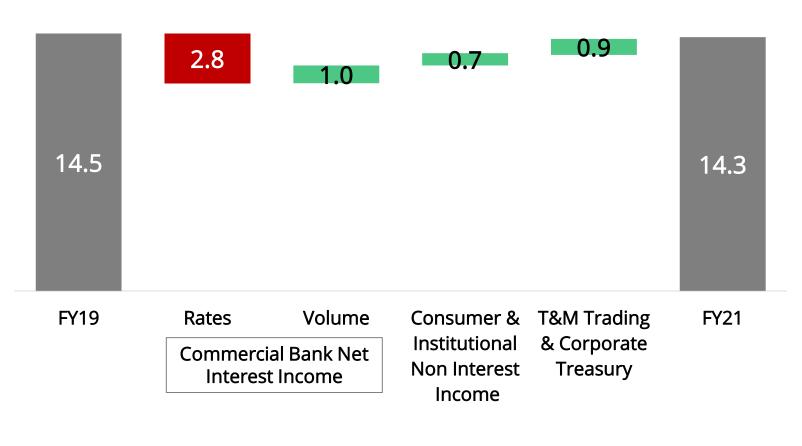
		FY21 (\$m)	YoY (\$m)	YoY (%)
Total income	Stable	14,297	(295)	(2)
Net interest income		8,440	(636)	(7)
Non-interest income		5,857	341	6
Expenses		6,469	311	5
Operating profit		7,828	(606)	(7)
Total Allowances		52	(3,014)	(98)
GP		(447)	(2,160)	NM
SP		499	(854)	(63)
Net profit	Record	6,801	2,080	44
Net interest margin (%)		1.45	-	(17bps)
Cost-income ratio (%)		45	-	3%pt
ROE (%)	2 <sup>nd</sup> Highest <sup>1</sup>	12.5	-	3.4%pt
Gross Loans^ (\$bn)		415	34	9
Deposits^ (\$bn)		502	32	7



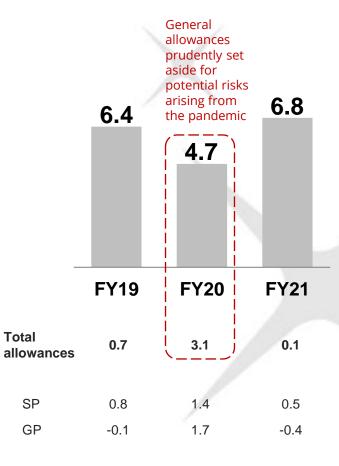
^ YoY change in constant-currency terms
 1: ROE of 12.5% is second highest in more than a decade

# Severe headwinds from interest rates but we were able to make up for most of it

Income, \$bn



#### Net profit, \$bn





#### Strength of diversified franchise coming through

- Multiple drivers of growth
  - Loan growth of 9% highest in 7 years
  - Sustained deposit growth, record Casa ratio of 76%
  - Fee Income 15% driven by wealth management, transaction banking,
    investment banking activities and card spend recovered to pre-covid levels
  - Treasury Markets income and treasury customer income at new highs



### Strong balance sheet

Asset quality	NPL ratio: declined from 1.6% to 1.3%	Improved asset quality from higher repayments, decline in new NPA formation to pre-Covid levels
Allowance reserves	GP reserves: \$3.9bn	\$0.4bn above MAS requirement; \$1.1bn beyond Tier-2 eligibility
	Total allowance reserves: \$6.8bn	NPA coverage of 116% and of 214% including collateral
Capital	CET-1: 14.4%	Above management operating range and regulatory requirements
Liquidity	LCR: 135% NSFR: 123% LDR: 81%	Regulatory ratios well above requirements, ample liquidity to support business operations even in stressed funding conditions



# In addition to strong financial performance, we repositioned our franchise for the future...

- Future-proofing ourselves in several important ways across the business, workforce and our approach to sustainability
- More details in Section 3





#### Full-year dividend at \$1.20 per share

- 4Q dividend at 36 cents per share, up 9%, in line with policy of paying sustainable dividends that grow progressively with earnings
- Dividend for the financial year \$1.20 per share
- Barring unforeseen circumstances, annualized dividend to be \$1.44 per share





#### 1. 2021: An Outstanding Year

2. 2022 Outlook

#### **3.** Positioning ourselves for the future



#### **Business Outlook**

- Balance sheet poised to benefit from rising interest rates
  - NII sensitivity of \$18m-20m per bp of USD rates
- Expense growth slightly above 2021
- Global growth outlook uncertain
  - Russia Ukraine impact
  - Inflation, especially from energy and commodity prices
  - Pace of central bank policy actions
  - Uneven reopening of countries post pandemic





#### Credit Outlook

- Asset quality remains resilient
- Minimal direct exposure to Russia, Ukraine
- Inflation and interest rates could put pressure on the SME portfolio.
  However, largely secured and well stress tested
- Volatile commodity prices and supply chain could lead to idiosyncratic risks in large corporates but no immediate deterioration evident
- China lockdown risk expected to have minimal credit impact





#### 1. 2021: An Outstanding Year

2. 2022 Outlook

**3.** Positioning ourselves for the future



### Positioning ourselves for the future

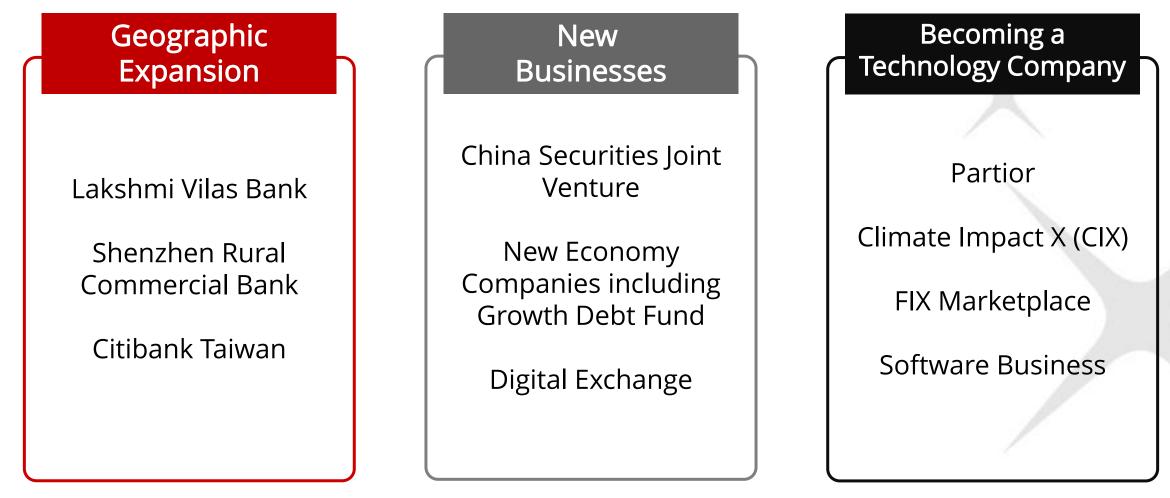
- Future-proofing our business
  - Geographic expansion
  - Launching new businesses
  - Becoming a technology company
- Adapting to the future of work
- Championing sustainability





#### Future-proofing our business

 By 2024, we expect these initiatives to add approximately \$1.2bn - \$1.3bn to our revenue and an incremental \$500m to our bottom line





#### Adapting to the future of work

- Accelerating from hierarchical to horizontal, managing through customer journeys
- Leveraging data and artificial intelligence
- Offering additional upskilling and reskilling opportunities to staff
- Providing flexible work arrangements



#### Championing sustainability

#### **Board Sustainability Committee**

Established to enhance our governance process in relation to climate impact and broader ESG matters centered on our three sustainability pillars

## Responsible banking



Our responsible banking practices support our customers' transition towards lower-carbon business models, enhance their access to ESG investments, and deliver customised retail solutions to meet their specific needs.



We believe in doing the right thing by our people and embedding environmental and societal factors in our business operations.



× S

We seek to be a force for good by championing social enterprises – businesses with a double bottom line – and supporting community causes such as those that are driving positive environmental and social impact.



### Championing sustainability

#### Responsible banking

- Made commitment to net-zero by 2050
  - Baseline emission intensities being calculated for nine priority sectors, covering close to 3,000 clients, and 34% of our credit portfolio. Target date 1H2022
  - Transition pathways and interim targets also being developed for these sectors, aligned with global guidelines (e.g., International Energy Agency). Target date 2H2022
  - DBS taxonomy established. Relationship Managers' playbooks being developed to facilitate client conversations
  - Thermal coal policies already implemented. All coal exposures will run off by 2039
- Committed \$20.5bn to sustainable finance in 2021
- Grew sustainable investments<sup>1</sup> to over 50% of PB AUM
- Launched **green products**: Green auto and renovation loans, green credit card
- Launched **DBS LiveBetter platform** to enable more sustainable lifestyles
- Scaling up financial inclusion through supporting migrant workers in Singapore, and extending credit to low-income segments in India, Indonesia



#### Championing sustainability

Responsible \*

DBS

- Target net-zero operational carbon by 2022
- Committed 100% of new suppliers to DBS' Sustainable Sourcing Principles
- Launched Opportunity Marketplace using AI/ML to help employees better identify career aspirations and skills needed



- Supported communities hard-hit by the pandemic with relief support
- \$100m additional funding to further improve lives in Asia
- Contributed more than 100,000 employee
  volunteering hours to serve the community





WORLD'S BEST DIGITAL BANK EUROMONEY

WORLD'S SAFEST COMMERCIAL BANK GLOBAL FINANCE

OUTSTANDING LEADERSHIP IN SUSTAINABLE PROJECT FINANCE - GLOBAL GLOBAL FINANCE



Live more, Bank less

OUTSTANDING LEADERSHIP IN GREEN BONDS – GLOBAL GLOBAL FINANCE

MOST INNOVATIVE IN DIGITAL BANKING – GLOBAL THE BANKER

GLOBAL INNOVATOR – SILVER EFMA-ACCENTURE

MODEL BANK – CORPORATE DIGITAL BANKING CELENT GLOBAL BANK OF THE YEAR THE BANKER

BEST DIGITAL PORTAL FOR WEALTH CLIENTS CUTTER RESEARCH

PURPOSE DRIVEN COMMUNICATIONS – HIGHLY COMMENDED REUTERS NEXT WORLD'S MOST INNOVATIVE CONSUMER DIGITAL BANK GLOBAL FINANCE



# LIVE Q&A SESSION

Chairman will now address the substantial and relevant questions submitted by Shareholders during this 2022 AGM.

Shareholders may also view the following on the Investors' page of DBS' corporate website at <u>https://go.dbs.com/agm-and-egm</u> or by scanning the QR code below:

- DBS' written responses to pre-submitted questions relating to:
  - DBS' financials (including dividends)
  - Business strategy/outlook
  - 2-day digital disruption incident
  - Digital Scams
  - Sustainability
  - Succession Planning
- CEO's 2022 AGM presentation slides

